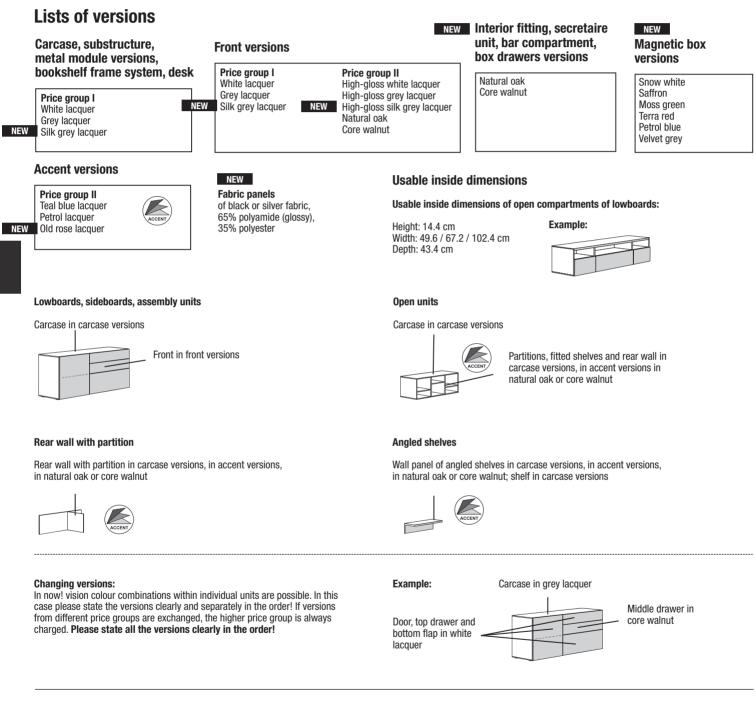
## now! vision YOU CAN DO IT ALL, BUT YOU DON'T HAVE TO.

What is playful, versatile and yet still clearly arranged? Exactly, now! vision. It betrays a clear line yet is still extremely flexible: the surfaces vary from classical lacquer and high-gloss lacquer fronts to accent versions in stylish petrol, teal blue and old rose as well as high-quality veneers in core walnut and natural oak. Push-to-open technology allows you to open closed units without the need for handles – resulting in a very pure visual effect. And you cannot only play around with the colours, the large selection of available units means that you can plan stacked or wall units variably within the limits of the bookshelf frame system. Suitable designs for the living room, dining room and study make now! vision a futuristic all-rounder.

## **Planning notes**

F



- hülsta-Push-to-open: All drawers, hinge-doors and flaps with hülsta-Push-to-open
- Since 1996, we are entitled to label all of our modular furniture and base frames with the strictly
  regulated "Blue Angel", which awards products that are low in emissions and especially environmentally friendly.



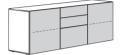
### Please be sure to see the "now! general" chapter on the following subjects:

- Important notes on including lighting
   Remote control set for LED lamps
- IR repeater set for lowboards Flatscreen TV sizes overview
- Flap hinge
- Wall units
- Maximum loads
- Quality of walls / assembly instructions

## Planning lowboards / side-

### Planning step 1

Planning step 2



flush-front sliding-doors

substructure

Please note:

**Choice of optional legs/optional** 

Cannot be fitted with sideboards with

### Choice of type

Please note: Please state all the versions clearly in the order (see here the information on the previous page).

## Planning assembly units

### Planning step 1



Choice of unit

the information on the previous page). A wall bracket is necessary for fitting as a wall unit (possible up to max. 8R height)

### Planning step 2

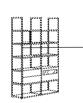


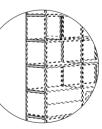
#### Choice of optional accessories

such as:

- Fitted shelf
- Fitted glass shelf
- LED light strip
- LED glass rim lamp
- Glass cover shelf

## Planning step 3





#### Choice of optional spacer bars in the required number and version

Please note: A rear wall with partition can only be fitted in combination with assembly units and/or fitted shelves. If assembly units are fitted between bookshelf frames, a fitted shelf is essential at the bottom of the lowest assembly unit. If assembly units up to 4 Raster height are fitted, a wall bracket must be ordered. The same applies to every other fitted assembly unit. For constructional reasons at least 2 fitted shelves must be included, for 12 Raster bookshelf frames a third shelf must be included. 6 Raster bookshelf frames may only be stacked to a maximum 4 Raster height, 8 Raster bookshelf frames may only be stacked to a maximum 6 Raster height and 12 Raster bookshelf frames may only be stacked to a maximum 8 Raster height.

### Planning step 4



now! vision

made in germany

#### Choice of optional glass cover shelf in the required version

### Stacking assembly units (possible up to 12R total height)



**Type list** 

With now! vision it is possible to stack assembly units up to a maximum height of 12R. In this case a wall bracket must be ordered for each stacked unit.

Please note:

Please state all the versions clearly in the order (see here

## Planning the bookshelf frame system

### Planning step 1



**Choice of bookshelf frames** in the required number and version

Please note: 2 outer bookshelf frames must be included in every bookshelf frame combination. As many centre bookshelf frames can be included as required.



Planning step 2

Choice of fitted shelves, rear walls with partition and assembly units in the required number and version



- Fitted shelf for sideboard

Choice of optional accessories

Planning step 3

such as:

# Ε

### Carcase, substructure, metal module versions, bookshelf frame system, desk

Price group I White lacquer Grey lacquer Silk grey lacquer **Accent versions** 

Price group II Teal blue lacquer Petrol lacquer Old rose lacquer



### **Special combinations**

Special combinations are arrangements that are reduced in price. This price advantage is only available when the arrangement is ordered exactly as described. The special combinations can be enhanced by including accessories. These are charged extra.

## **ADVANTAGE!**

## NEW

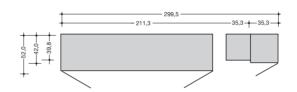
## **Special combination**

### **Recommended accessories**

Article	Order no.
1x Glass cover shelf	19521
1x Metal substructure	1411
or 1x legs (set of 6)	1402

RRP \*



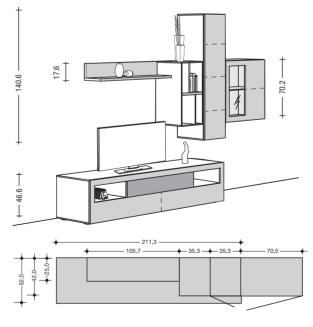


Article	Special combination
Order no.	990010 (as illustrated) / 991010 (vice versa)
Price group I *	
Price group II *	

## **Special combination**

Order no.	RRP *
19521	
1411	
1402	
1011	
1671	
	19521 1411 1402 1011

Information on the energy class: see the description of the individual units!



	Article
	Order no.
	Price group I *
48	Price group I * Price group II *

Special combination

990001 (as illustrated) / 991001 (vice versa)

### **Front versions**

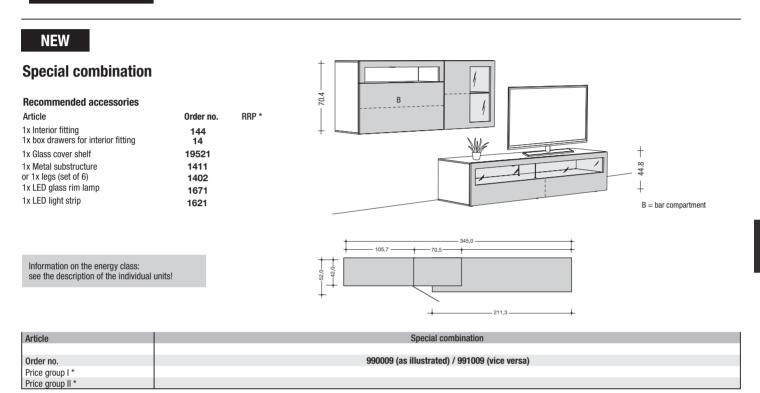
## Type list

Price group I White lacquer Grey lacquer Silk grey lacquer Price group II High-gloss white lacquer High-gloss grey lacquer High-gloss silk grey lacquer Natural oak Core walnut



Special combinations are arrangements that are reduced in price. This price advantage is only available when the arrangement is ordered exactly as described. The special combinations can be enhanced by including accessories. These are charged extra.

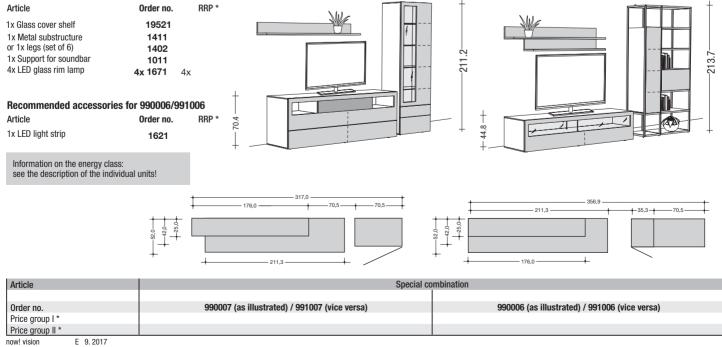
## **ADVANTAGE!**



### NEW

### **Special combinations**

### Recommended accessories for 990007/991007



Price group I White lacquer Grey lacquer Silk grey lacquer **Accent versions** 

Price group II

Petrol lacquer

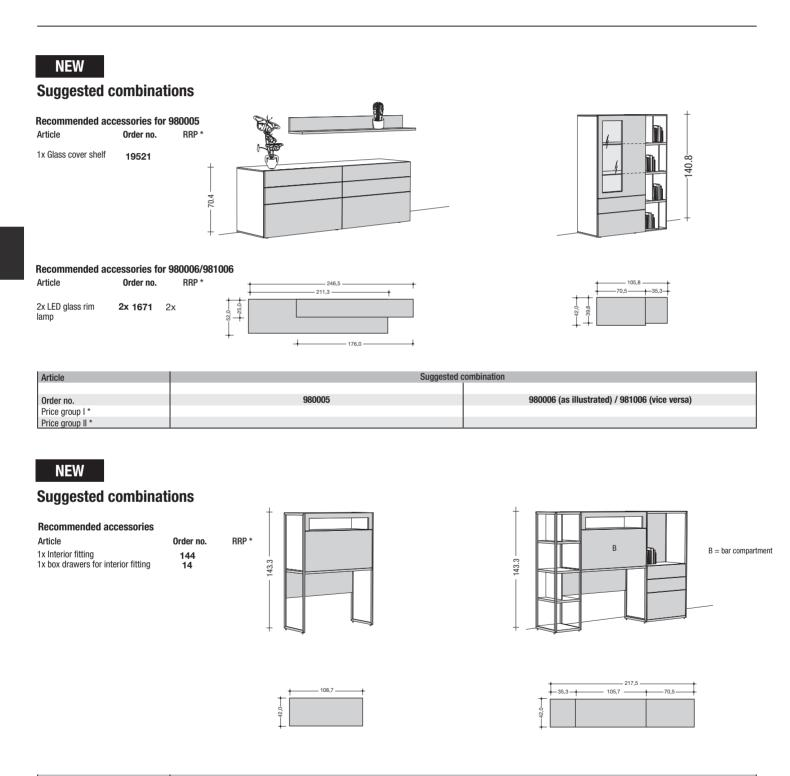
Teal blue lacquer

Old rose lacquer

ACCENT

## **Suggested combinations**

As an alternative to planning an individual unit from the complete range there is the possibility of choosing from specially suggested combinations. This eases planning. Incorporating accessories can enhance the suggested combinations. These are charged extra.



	Article	Suggested combination				
		Secretaire unit	Bar compartment			
	Order no.	8141	8142	980008 (as illustrated) / 981008 (vice versa)		
	Price group I *					
50	Price group II *					
				E 0 2017	nowl vision	

### **Front versions**

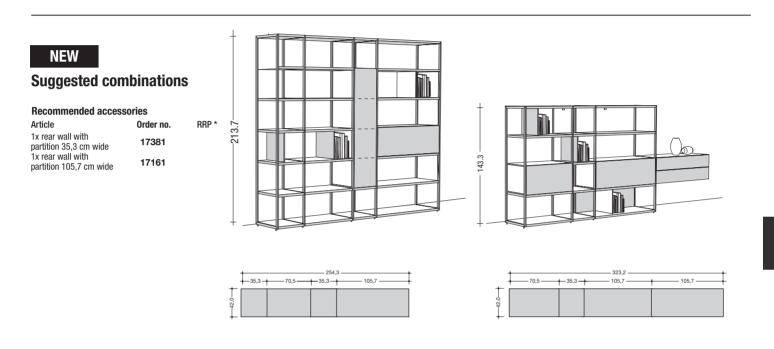
## **Type list**



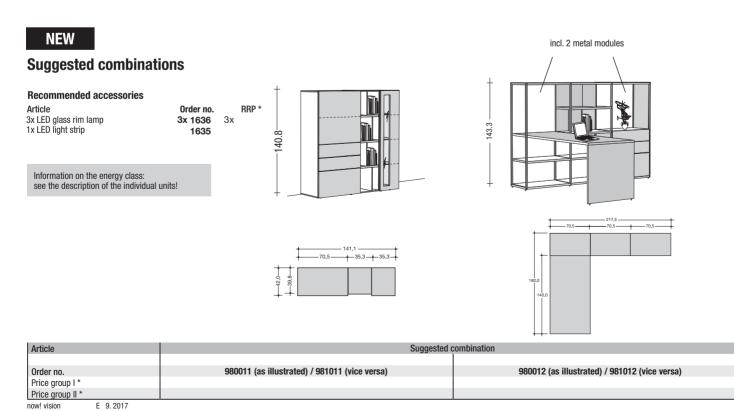
Price group II High-gloss white lacquer High-gloss grey lacquer High-gloss silk grey lacquer Natural oak Core walnut



As an alternative to planning an individual unit from the complete range there is the possibility of choosing from specially suggested combinations. This eases planning. Incorporating accessories can enhance the suggested combinations. These are charged extra.



Article	Suggested combination				
Order no.	980009 (as illustrated) / 981009 (vice versa)	980010 (as illustrated) / 981010 (vice versa)			
Price group I *					
Price group II *					



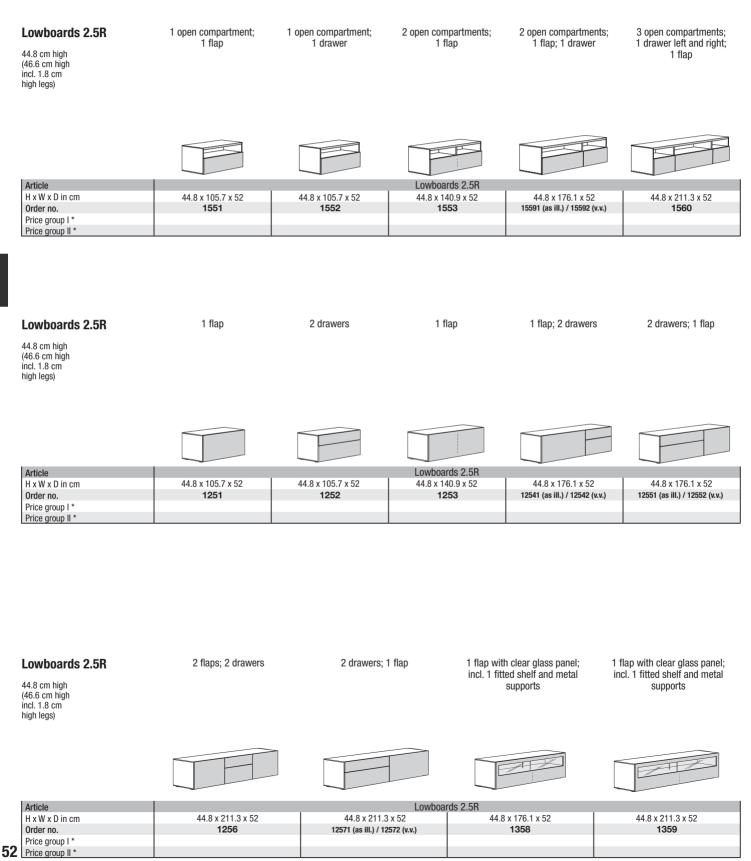
51

Price group I White lacquer Grey lacquer Silk grey lacquer

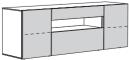
### Lowboards

Please note: Cover shelf of lowboards always with cable groove at rear rim. Accessories for lowboards: see next double page!

**IR repeater set** for lowboards: Type **7777** 



Front versions			ſ	Type list	
Price group I White lacquer Grey lacquer Silk grey lacquer	Price group II High-gloss white lacquer High-gloss grey lacquer High-gloss silk grey lacquer Natural oak			by hülsta	
	Core walnut				🖿 🌑 🛑 made in germa
<b>Lowboards for so</b> lease note: Cover shelf of abric is especially suitable	ound systems lowboards always with cable groove a of accommodating hidden audio uni	at rear rim.The panel of the ts! Accessories for lowboa	e lowboards lined with rds: see next double page!		
R repeater set for lowboa /pe 7777	ards:				••
owboards 2.5R.	1 panel lined with fabric; 1 drawer	1 panel lined with fabric; 1 flap	1 panel lined with fabric; 2 drawers	1 panel lined with fabric; 1 drawer; 1 flap	1 panel lined with fabric; 1 drawer; 1 flap
4.8 cm high 46.6 cm high ncl. 1.8 cm ich logg)				,,,,	
igh legs)			abric panels optionally black or ensions behind panel: 14.4 x 100.4		
Articlo			Lowboardo 2.5D		
Article H x W x D in cm	44.8 x 105.7 x 52	44.8 x 140.9 x 52	Lowboards 2.5R 44.8 x 140.9 x 52	44.8 x 176.1 x 52	44.8 x 211.3 x 52
Order no. Price group I *	1361	1362	1363	13641 (as ill.) / 13642 (v.v.)	13651 (as ill.) / 13652 (v.v.)
Lowboards 2.5R	lined pa	ith integrated, fabric anel and open com- at; incl. 1 fitted shelf		1 flap with integrated lined panel and open partment; incl. 1 fitted	com-
46.6 cm high ncl. 1.8 cm					
igh legs)		able inside width ind panel: 99.4 cm	Usable inside dimensions of lowboards behind panel: heigh 20.8 cm; depth 43.3 cm	Usable inside wid t behind panel: 102.4	
		Fal	bric panels optionally black or s	silver	
Article			Lowboards 2.5R	4	
H x W x D in cm Order no.		I.8 x 176.1 x 52 (as ill.) / 13662 (v.v.)		44.8 x 211.3 x 55 <b>1367</b>	2
Price group I * Price group II *					
NEW					
Lowboards 4R		oors, 1 drawer,		1 flap with integra	
70,4 cm high	1 open o	compartment, 1 flap		fabric lined panel, 1	tiap
72,2 cm high ncl. 1.8 cm nigh legs)				Fabric panels optionally b	ack or silver

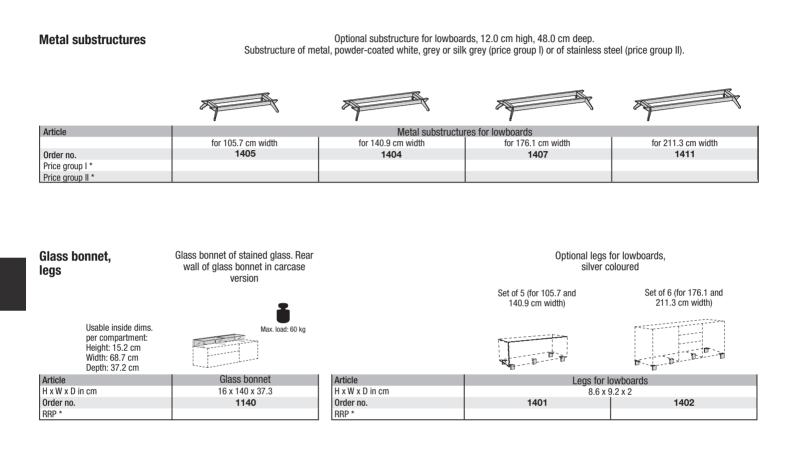


-	

Article		Lowboards 4R			
H x W x D in cm	70.4 x 211.3 x 52		70.4 x 211.3 x 52		
Order no.		1466	1467		
Price group I *					
Price group II *				5	

Price group I White lacquer Grey lacquer Silk grey lacquer

## Accessories for lowboards



### **Fitted shelves**

#### fitted behind flaps and doors of the lowboards

behind 70.5 cm wide flap behind 105.7 cm wide flap behind 52.3 cm wide door behind 69.9 cm wide door behind 105.1 cm wide doors

	$\langle \rangle$		$\langle \rangle$	$\langle \rangle$
		Fitted shelves for lowboards		
3.2 x 67.2 x 43.4	3.2 x 102.4 x 43.4	3.2 x 49.6 x 40.9	3.2 x 67.2 x 40.9	3.2 x 102.4 x 40.9
1270	1215	1052	1072	1100
-	-	-	-	-
	1270	1270 1215	State         State         Fitted shelves for lowboards           3.2 x 67.2 x 43.4         3.2 x 102.4 x 43.4         3.2 x 49.6 x 40.9           1270         1215         1052	Fitted shelves for lowboards           3.2 x 67.2 x 43.4         3.2 x 102.4 x 43.4         3.2 x 49.6 x 40.9         3.2 x 67.2 x 40.9           1270         1215         1052         1072

### **Glass cover shelves**

### Optional glass cover shelf for lowboards of rear-lacquered glass, white, grey or silk grey. Please state the required version clearly in the order!

	Article		Glass cov	er shelves	
	H x W x D in cm	0.8 x 105.7 x 52	0.8 x 140.9 x 52	0.8 x 176.1 x 52	0.8 x 211.3 x 52
	Order no.	19510	19514	19517	19521
54	RRP *				

White lacquer Grey lacquer Silk grey lacquer

## Core walnut

## Accessories for lowboards

Price group II High-gloss white lacquer High-gloss grey lacquer High-gloss silk grey lacquer Natural oak

Lamps	LED light strip; fitted behind flaps or in open compartments; incl. footswitch and preliminary transformer. Later fitting is not possible.					
Remote control for LED lamps:						
Type <b>3333</b>		*	×		***	×
Article	LED light	strips for lowboards wit	h partitions / open comp	artments	LED light strips for lowboar	rds behind clear glass panel
	for 105.7 cm width; 3.7 W	for 140.9 cm width; 4.6 W	for 176.1 cm width; 6.0 W	for 211.3 cm width; 7.3 W	for 176.1 cm width, 6.7 W	for 211.3 cm width, 8.2 W
Order no.	1615	1640	1672	1611	1676	1621
RRP *						

Support for sound bar

Support for sound bar for fitting behind fabric lined panel of lowboards

for lowboards with fabric lined panel with an inside compartment height of **14.4 cm**; max. usable inside compartment dimensions for sound bar: 12.3 x 102.4 x 24.5 cm (H x W x D) for lowboards with fabric lined panel with an inside compartment height of **20.8 cm**; max. usable inside compartment dimensions for sound bar: 18.7 x 102.4 x 24.5 cm (H x W x D)

	for the second s	<u>minigananan minikanan</u>
Article	Support for	r sound bar
H x W x D in cm	14.4 x 102.4 x 21.4	20.8 x 102.4 x 21.4
Order no.	1010	1011
RRP *		

Cable aperture silver-coloured

It is possible to fit a cable aperture in the cover shelf of the lowboard. The cable aperture can be made at the rear of the cover shelf (not possible above partitions). Please state the required position of the cable aperture clearly in the order!



Article		Cable aperture	1
		Ø 8.0 cm	1
Order no.		N1	
RRP *			55
now! vision	E 9.2017		

Price group I	
White lacquer	
Grey lacquer	
Silk grey lacquer	

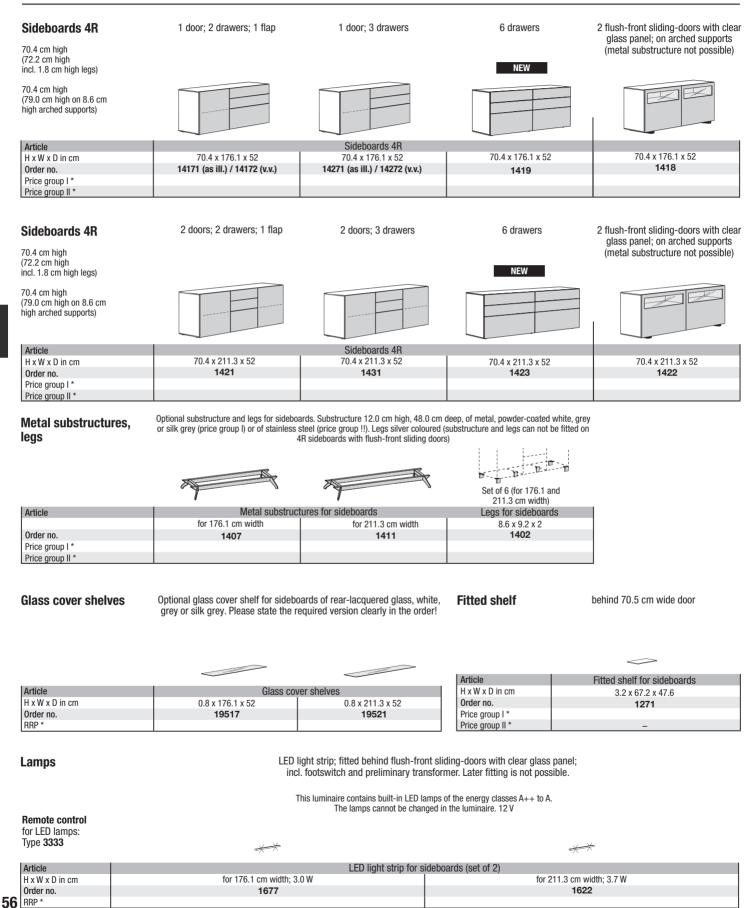
### **Front versions**

Price group I	Price group I
White lacquer	High-gloss wl
Grey lacquer	High-gloss gr
Silk grey lacquer	High-gloss sil
	Natural oak
	Core walnut

Price group II High-gloss white lacquer High-gloss grey lacquer High-gloss silk grey lacquer Vatural oak Core walnut

### Sideboards, accessories for sideboards

F



Natural oak Core walnut



🔵 🌒 🌒 made in germany

### Single units, secretaire unit and bar compartment

NEW	Single unit with 1 flap and open compartment			
Single units with secretaire unit and bar comportment	incl. USB/socket set	inkl. mirror and glass shelf		
bar compartment				
Article	Secretaire unit	Bar compartment		
H x W x D in cm Order no.	143.3 x 108.7 x 42.1 <b>8141</b>	143.3 x 108.7 x 42.1 8142		
Price group I * Price group II *		0112		
NEW Secretaire unit and bar compartment		rcases and shelf frames as well as being used as wall units ith 1 flap and 1 open compartment		
Secretaire unit and	incl. USB/socket set	inkl. mirror and glass shelf		
bar compartment always incl. wall bracket				
Article H x W x D in cm	Secretaire unit 70.4 x 105.7 x 42.0	Bar compartment 70.4 x 105.7 x 42.0		
Order no.	141	142		
Price group I * Price group II *				



Interior fitting and box drawer in natural oak and core walnut

Interior fitting consisting of: 1 niche rear wall 2 partitions, 1 shelf

LED lamp, with automatic switch and motion detector, incl. preliminary transformer.

This luminaire contains built-in LED lamps of the energy classes A++ to A. The lamps cannot be changed in the luminaire. 12 V





Article	Interior fitting	Box drawer for inside compartment	LED light strip
H x W x D in cm	18.2 x 102.4 x 37.7	6.7 x 30.9 x 30.1	2.75 W
Order no.	144	14	15
RRP *			

now! vision E 9.2017

### Accent versions

Price group II Teal blue lacquer Petrol lacquer Old rose lacquer



### **Open units**

Ε

35.2/70.4/140.8 cm high (37.0/72.2/142.6 cm high incl. 1.8 cm high legs)

# Carcase of the open units in carcase versions; partitions, fitted shelves and rear wall in all carcase and accent versions as well as in natural oak and core walnut. Please state the required version clearly in the order! Open units always incl. wall bracket.

indi. 1.0 cin ingin iogaj	ACCENT	ACCENT	
Article	Open u	inits 2R	
H x W x D in cm	35.2 x 35.3 x 39.8	35.2 x 70.5 x 39.8	
Order no.	17351 (as illustrated) / 17352 (vice versa)	17701 (as illustrated) / 17702 (vice versa)	
Price group I *			
Price group II *			

Assembly units 2R	1 flap	1 drawer	2 drawers	1 flap with clear glass panel		
35.2 cm high (37.0 cm high incl. 1.8 cm high legs)						
Article		Assembly				
H x W x D in cm	35.2 x 70.5 x 42 1201	35.2 x 70.5 x 42 <b>1208</b>	35.2 x 70.5 x 42 <b>1202</b>	35.2 x 70.5 x 42 1203		
Order no. Price group I *	1201	1208	1202	1203		
Price group II *						
		· · · ·		· ·		
Assembly units 4R	1 d	oor	1 0	loor		
-						
70.4 cm high (72.2 cm high						
incl. 1.8 cm			$\sim$			
high legs)						
		L				
Article	Assembly units 4R					
H x W x D in cm	70.4 x 3	5.3 x 42	70.4 x 70.5 x 42			
Order no.	14351 L /	14351 L / 14352 R		/ 14702 R		
Price group I *						
Price group II *						
As a small be smaller AD	1 door: 2	drawers	1 door: 1 door wit	th clear glass panel		
Assembly units 4R	1 0001, 3	Gulawers		ili clear glass parler		
70.4 cm high (72.2 cm high incl. 1.8 cm high logo)						
high legs)				<i>H</i>		
Article	Assembly units 4R					
H x W x D in cm	70.4 x 105.7 x 42 70.4 x 105.7					
Order no.	14181 (as illustrated	) / 14182 (vice versa)	14161 (as illustrated	d) / 14162 (vice versa)		
Price group I * Price group II *						
I FILE GIOUP II						
Glass cover shelves	Optional glass cover shelf for open units and assembly units of rear-lacquered glass, white, grey or silk grey.					
UIA33 LUVEI SIIEIVES		Please state the required v		, groy or one groy.		

## red version clearly in the order!

Article H x W x D in cm 
 Glass cover shelves

 0.8 x 105.7 x 42
 0.8 x 140.9 x 42
 0.8 x 35.3 x 42 **19435** 0.8 x 70.5 x 42 **19470** 0.8 x 176.1 x 42 0.8 x 211.3 x 42 19414 19417 19421 Order no. 19410 58 RRP \*

#### **Type list** Front versions now! vision Price group I Price group II White lacquer High-gloss white lacquer Grey lacquer High-gloss grey lacquer Silk grey lacquer High-gloss silk grey lacquer Natural oak made in germany Core walnut Carcase of the open units in carcase versions; partitions, fitted shelves and rear wall in all carcase and accent versions as well as in natural oak and core walnut. Please state the required version clearly in the order! Open units always incl. wall bracket. Open unit 2R Article Open unit 4R Open unit 8R H x W x D in cm 35.2 x 105.7 x 39.8 140.8 x 35.3 x 39.8 70.4 x 35.3 x 39.8 Order no. 1715 17361 (as illustrated) / 17362 (vice versa) 17371 (as illustrated) / 17372 (vice versa) Price group I \* Price group II \* 1 flap 2 drawers 1 flap with clear glass panel Article Assembly units 2R H x W x D in cm 35.2 x 105.7 x 42 35.2 x 105.7 x 42 35.2 x 105.7 x 42 Order no. 1205 1206 1207 Price group I \* Price group II \* 3 drawers 1 door with clear glass panel 2 doors Т Assembly units 4R Article H x W x D in cm 70.4 x 70.5 x 42 70.4 x 70.5 x 42 70 4 x 105 7 x 42 14721 L (as ill.) / 14722 R (v.v.) 14151 (as ill.) / 14152 (v.v.) 1473 Order no.

### Wall brackets for 2R and 4R assembly units

Price group I \* Price group II

## Lamps and fitted shelves for 2R and 4R assembly units: see next double page!

Necessary for wall assembly of the 2R and 4R assembly units.

Article	Wall bracket				
	for 35.3 cm wide assembly units	for 105.7 cm wide assembly units			
Order no.	1002	1004	1008		
RRP *					

					Price group White lacque Grey lacquer Silk grey lacc	r	
Assembly units 8R	1 d	oor	2 do	oors	1 door with cl	ear glass panel	
140.8 cm high (142.6 cm high incl. 1.8 cm high legs)						L	
Article H x W x D in cm	140.8 x 3	35.3 x 42	Assembly 140.8 x		140.8 x	35.3 x 42	
Order no. Price group I * Price group II *		′ 18312 R	18321 L /	′ 18322 R	18331 L (as illustrated	) / 18332 R (vice versa)	
Assembly units 8R	1	door with clear glass pa	nel	1 door v	vith clear glass panel, 2	drawers	
140.8 cm high (142.6 cm high incl. 1.8 cm high legs)		#		NEW			
Article H x W x D in cm		140.8 x 70.5 x 42	Assembly	/ units 8R	140.8 x 70.5 x 42		
Order no. Price group I * Price group II *	18741	L (as illustrated) / 18742 R (vi	ce versa)	18551	. (as illustrated) / 18552 R (vic	e versa)	
Assembly units 12R	2 doors		4 doors	1 door with clear gla	ss panel 1 door v	vith clear glass panel, 2 drawers	
211.2 cm high (213.0 cm high incl. 1.8 cm high legs) Cannot be fitted as wall units.		L			NEW		
Article H x W x D in cm	211.2 x 35.3 x 4		Assembly 211.2 x 70.5 x 42	units 12R 211.2 x 70.5 x 4	10 I 0	11.2 x 70.5 x 42	
Order no.	11311 L / 1131		1171	11731 L (as ill.) / 11732 R		ustrated) / 11742 R (vice versa)	
Price group I * Price group II *							
Glass cover shelves		Optional glass cover I	shelf for assembly units o Please state the required v	ersion clearly in the orde	hite, grey or silk grey. r!		
Article			Glass cov				
H x W x D in cm Order no. RRP *	0.8 x 35.3 x 42 <b>19435</b>	0.8 x 70.5 x 42 <b>19470</b>	0.8 x 105.7 x 42 <b>19410</b>	0.8 x 140.9 x 42 <b>19414</b>	0.8 x 176.1 x 42 <b>19417</b>	0.8 x 211.3 x 42 <b>19421</b>	
Lamps for 2R, 4R, 8R and 12R assembly units: LED light strips			itted in assembly units be witch and preliminary tran			<u> </u>	

Ε

This luminaire contains built-in LED lamps of the energy classes A++ to A. The lamps cannot be changed in the luminaire. 12 V

	Remote control					
	for LED lamps: Type <b>3333</b>	***	<del>,</del> , , , , , , , , , , , , , , , , , ,	<u> </u>		
	Article		LED light strip for assembly units			
		for 35.3 cm width; 0.8 W	for 70.5 cm width; 2.3 W	for 105.7 cm width; 3.7 W		
	Order no.	1635	1670	1615		
60	RRP *					
		L/R =	= Door hinge left/right	E 9.2017	now! vision	

Front versions		Туре	list
Price group I White lacquer Grey lacquer Silk grey lacquer	Price group II High-gloss white lacquer High-gloss grey lacquer High-gloss silk grey lacquer Natural oak Core walnut		by hülsta vision
Article H x W x D in cm Order no. Price group I * Price group II *	1 door; 3 drawers 1 door; 3 drawers 140.8 x 70.5 x 42 18711 L / 18712 R 1 door; 1 door with clear glass panel	Assembly units 8R 2 doors; 3 drawers	2 doors 140.8 x 70.5 x 42 1872 1 door with clear glass panel; 1 door; 3 drawers
Article H x W x D in cm Order no. Price group I * Price group II *	140.8 x 105.7 x 42 18521 (as illustrated) / 18522 (vice versa)	Assembly units 8R 140.8 x 105.7 x 42 18531 (as illustrated) / 18532 (vice versa)	140.8 x 105.7 x 42 18541 (as illustrated) / 18542 (vice versa)
Fitted shelves for 4R, 8R	and 12R assembly units	High-gloss Article Order no. RRP *	care set       Polish, polishing sponge and polishing cloth (incl. instructions) for protecting and maintaining the high-gloss surfaces         High-gloss care set       4444
	~		
Article H x W x D in cm Order no. Price group I * Price group II *	Fitted shelves           3.2 x 32 x 37.7 (for 35.3 cm wide assembly units)         3.2 x 67.2 x 37.           1035         –	7 (for 70.5 cm wide assembly units) 0.8 x 32 x 37.7 (for 35.3 cm wide 1070 1036	Fitted glass shelves le assembly units) 0.8 x 67.2 x 37.7 (for 70.5 cm wide assembly units) 1071 
Wall brackets for 8R ass	-	of the 8R assembly units. <b>12R assembly units c</b>	cannot be fitted as wall units!
Article Order no. RRP *	for 35.3 cm wide assembly units 1002	Wall bracket for 70.5 cm wide assembly units 1004	for 105.7 cm wide assembly units 1008
Lamps for 2R, 4R, 8R and 12R assembly units LED glass rim lamps		rim lamp; fitted in assembly units behind fitted g vitch and preliminary transformer. Later fitting is	lass shelves; not possible.
<b>Remote control</b> for LED lamps: Type <b>3333</b>		ire contains built-in LED lamps of the energy clas The lamps cannot be changed in the luminaire. 1:	
Article H x W x D in cm Order no. RBP *	for 35.3 cm width; 1.2 W 1636	LED glass rim lamp for assembly units	for 70.5 cm width; 2.7 W 1671

61

Price group I White lacquer Grey lacquer Silk grey lacquer

### **Front versions**

Price group I White lacquer Grey lacquer Silk grey lacquer Price group II High-gloss white lacquer High-gloss grey lacquer High-gloss silk grey lacquer Natural oak Core walnut

## 6 and 8 Raster single units

### Single units 6R

NEW

108,1 cm high (108,8 cm high incl. 0.7 cm high plinth adjusters)			
Article		Single units 6R	
H x W x D in cm	108.1 x 38,3 x 42	108.1 x 73.5 x 42	108.1 x 73.5 x 42
Order no.	16141 L / 16142 R	16121 L / 16122 R	16131 L / 16132 R
Price group I *			

### Single units 6R

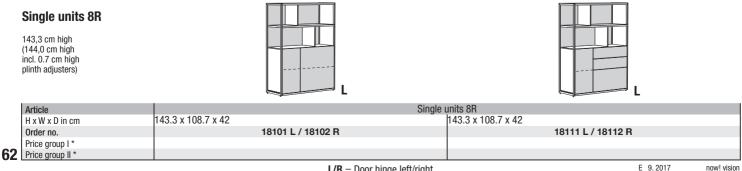
Price group II \*

108,1 cm high (108,8 cm high incl. 0.7 cm high plinth adjusters)	

Article	Single units 6R		
H x W x D in cm	108.1 x 108.7 x 42 108.1 x 108.7 x 42		
Order no.	16101 L / 16102 R	16111 L / 16112 R	
Price group I *			
Price group II *			

Single units 8R			
143,3 cm high (144,0 cm high incl. 0.7 cm high plinth adjusters)			
Article		Single units 8R	
H x W x D in cm	143.3 x 38.3 x 42	143.3 x 73.5 x 42	143.3 x 73.5 x 42

Article	Single units 8R		
H x W x D in cm	143.3 x 38.3 x 42	143.3 x 73.5 x 42	143.3 x 73.5 x 42
Order no.	18141 L / 18142 R	18121 L / 18122 R	18131 L / 18132 R
Price group I *			
Price group II *			





## Possible arrangements





**Price group I** White lacquer Grey lacquer Silk grey lacquer

### **Accent versions**

Price group II Teal blue lacquer Petrol lacquer Old rose lacquer

[



### **Bookshelf frame system**



F

Bookshelf frames, spacer bars and fitted shelves in carcase versions. If assembly units are fitted between bookshelf frames, a fitted shelf is essential at the bottom of the lowest assembly unit. For constructional reasons at least 2 fitted shelves must be included, for 12 Raster bookshelf frames a third shelf must be included.

108.1/143.3/213.7 cm high (108.8/144.0/214.4 cm high incl. 0.7 cm high legs)



Article	Outer bookshelf frame 6R	Centre bookshelf frame 6R	Outer bookshelf frame 8R
H x W x D in cm	108.1 x 1.5 x 42.1	108.1 x 1.5 x 42.1	143.3 x 1.5 x 42.1
Order no.	1961	1962	1981
Price group I *			
Price group II *	-	-	-

[c=

## Bookshelf frames, spacer bar

<b>Spacer Dar</b> 108.1/143.3/213.7 cm high (108.8/144.0/214.4 cm high incl. 0.7 cm high legs)				Spacer bar can be fitted as a connection between fitted shelves and/or assembly units and as the side end unit
Article	Centre bookshelf frame 8R	Outer bookshelf frame 12R	Centre bookshelf frame 12R	Spacer bar
H x W x D in cm	143.3 x 1.5 x 42.1	213.7 x 1.5 x 42.1	213.7 x 1.5 x 42.1	2.5 x 37.1 x 1.5
Order no.	1982	1911	1912	1900
Price group I *				
Price group II *	-	-	-	-

### **Fitted shelves**

Bookshelf frames, spacer bars and fitted shelves in carcase versions. If assembly units are fitted between bookshelf frames, a fitted shelf is essential at the bottom of the lowest assembly unit. For constructional reasons at least 2 fitted shelves must be included, for 12 Raster bookshelf frames a third shelf must be included.

Article		Fitted shelves	
H x W x D in cm	2.5 x 35.3 x 42.1	2.5 x 70.5 x 42.1	2.5 x 105.7 x 42.1
Order no.	1135	1170	1105
Price group I *			
Price group II *	_	-	-

### **Rear walls**

Rear wall with partition in all carcase and accent versions as well as in natural oak and core walnut. Please state all the versions clearly in the order! Rear wall with partition can only be fitted in combination with assembly units and/or fitted shelves!

	ACCENT	ACCENT	ACCENT	
Article		Rear walls with partition		
H x W x D in cm	32.7 x 35.3 x 38.2	32.7 x 70.5 x 38.2	32.7 x 105.7 x 38.2	
Order no.	17381 (as illustrated) / 17382 (vice versa)	17711 (as illustrated) / 17712 (vice versa)	17161 (as illustrated) / 17162 (vice versa)	
Price group I *				
Price group II *				
		, in all corresponded accept versions as well as in		

## Angled shelves

incl. wall bracket

#### Wall panel of angled shelves in all carcase and accent versions as well as in natural oak and core walnut; shelf in all carcase versions. Please state all the versions clearly in the order! Angled shelves can be fitted in reverse order.

		ACCENT	ACCENT	ACCENT	NEW ACCENT
	Article		Angled	shelves	
	H x W x D in cm	17.6 x 70.5 x 25	17.6 x 105.7 x 25	17.6 x 140.9 x 25	17.6 x 176.0 x 25
	Order no.	1727	1725	1724	1723
	Price group I *				
64	Price group II *				

### Magnetic box versions



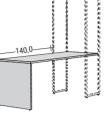


## NEW

Desk unit, metal module and magnetic box

Desk unit

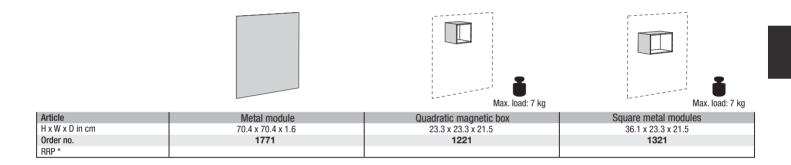
Desk unit can only be fitted in the bookshelf frame system



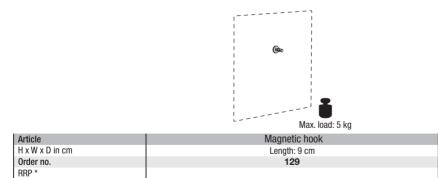
Article	Desk unit
H x W x D in cm	73.5 x 182 x 70.5
Order no.	176
Price group I *	

### Metal module, magnetic box

Metal module can only be fitted in the bookshelf frame system



### **Magnetic hook**



## Possible arrangements





## Sketch raster for the now! vision range



Please superimpose unlined paper and write firmly. In order to avoid slipping, use two paper clips or fold the edge of the drawing sheet.

### Checklist

- 1.) Do the sketch and the order match? Do the dimensions and the sketch match the type number? Are all type numbers correctly stated in the sketch? Can one see the position of door hinges?
- 2.) Are all type numbers correct? Have you perhaps confused price and type numbers?
- 3.) In combinations of wooden, lacquer and high-gloss lacquer versions: is it clear which units are to be delivered in which version?
- 4.) Is it clear whether the types ordered are to be employed as wall units or as plinth units? Have you remembered the wall bracket for wall units? 5.) For the bookshelf frame system: If assembly units are fitted between bookshelf frames, a fitted shelf is essential at the bottom of the lowest assembly unit. For constructional reasons at least
- 2 fitted shelves must be included, for 12 Raster bookshelf frames a third shelf must be included.
- 6.) Are all accessories such as lamps etc. included in the sketch?

7.) Is this an additional order? If so, when was the original order? If possible, include a sketch on which the existing and new units are clearly marked.

Please also remember the planning notes on the introductory pages!

### Note on calculating widths for bookshelf frame combinations:

The width table states all widths up to 352.1 cm (greater widths always in steps of 35.3 cm). This width results from the shelf widths. To determine the total width, 1.5 cm must be added for each bookshelf frame!

Dime	in De		35.3	70.5	105.7	140.9	176.1	211.3	246.5	281.7	316.9		
Dims.	in cm Ras	ster											
			   	   	   	1 1 1		   		   	   		
Bookshelf frame Carcase	214.4 12 211.2 12		; !	, 	   		+			   			
Galcase	211.2 12												
			   		, 1 1								
Bookshelf frame	144.0 8		   	   	   	   	   	   	   l	   l	   		
Carcase	140.8 8			 I I	F I I								
Bookshelf frame	100.0 0												
Booksnell Irame	108.8 6		   	   	   	   	   	   	   	   	   		
Sideboards,	70.4 4		   	   	   	   	1	l I I	   	   	   		
carcase Lowboards	62.4 3.5	;			· <del> </del>	·¦			<sup> </sup>	+			
Lowboards	44.8 2.5	;	!		·	·		L				·	
Carcase	35.2 2		' !		· <u> </u>   	·	<u>-</u>	<u>-</u> 1	' !	<u> </u> !	 !		
etal substructure	12.0		   							1			
Lowboard/ sideboard legs Legs	8.6 1.8		I	i I	I	i		I	l	1			
2030													
L								Scale	1:				
	2/42.1	55		-	1			1		1			
50	42/42.1 	┿- ┠╶╶╌╴				·		·					
	_ <del>    +</del>	=	= = = = = = = =							+		: = =	
T													
Important note! Please do not for	get to include	the following de	etails with	each order. Th	iis avoids time	-consuming	corresponden	ce and unnec	essary delays	in delivery.			
Version(s)				Customer			Date	Date			Commission		